

249 HARTFORD TURNPIKE

SHREWSBURY, MA

FOR LEASE OR BUILD TO SUIT | 5.77 ACRE IOS SITE

- Significant Frontage on Route 202.2 Miles to Route 9
- 3 Miles to Mass Pike
- 5.77 Flat Useable Acres





PROPERTY DESCRIPTION

For Lease or Build to Suit: 5.7 Acres of Industrial Outdoor Storage located on Route 20, Shrewsbury

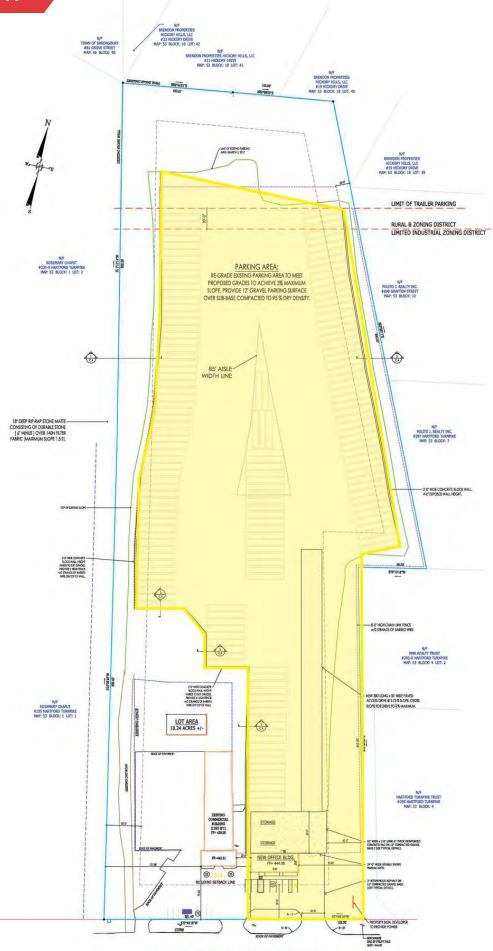
PROPERTY HIGHLIGHTS

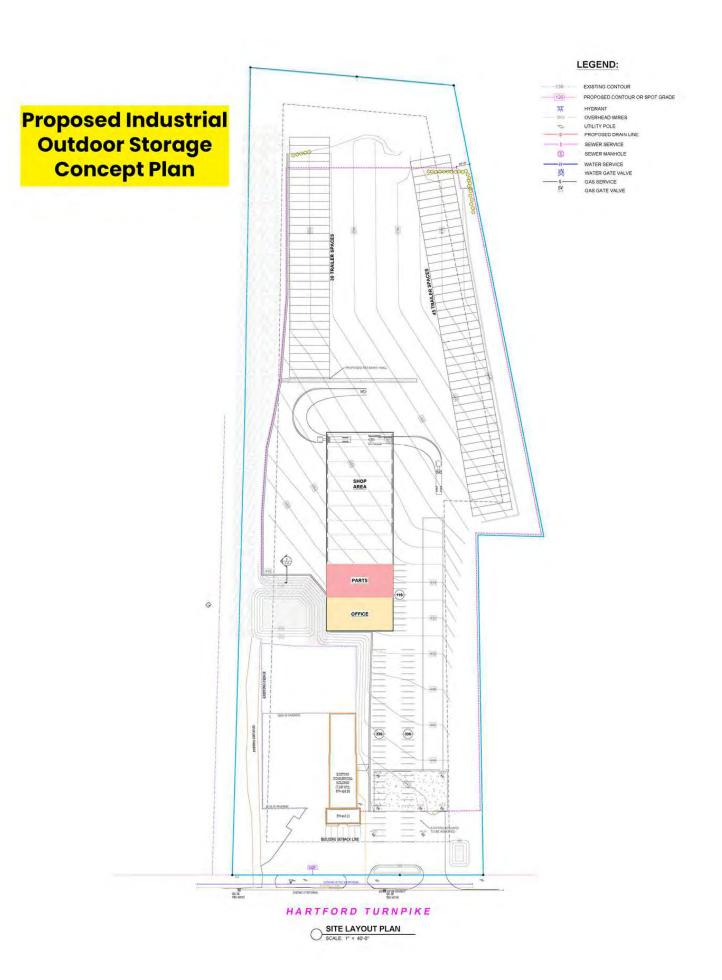
- Frontage on Route 20
- 2.2 Miles to Route 9
- 3 Miles to Route 90
- 5 Miles to the Route 9 and I-290 Interchange

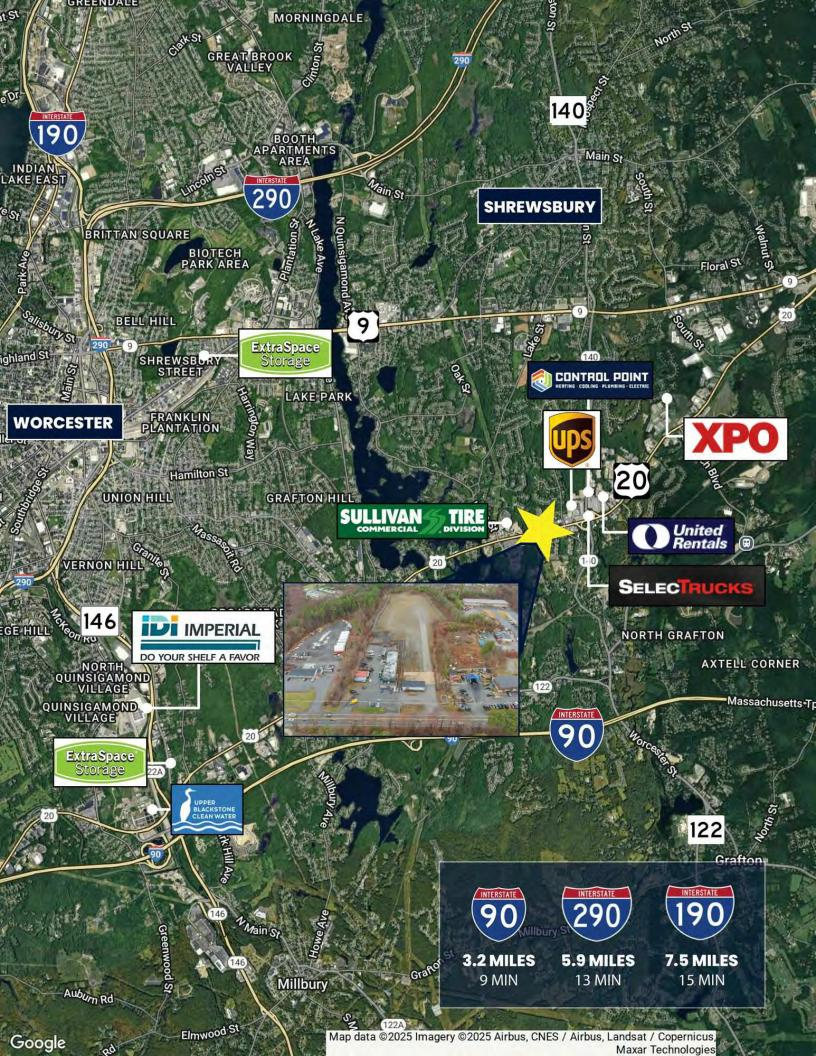
PROPERTY SPECIFICATIONS

Lot Size:			5.7 AC
Zoning:	Light Industrial		
Water:			Town
Sewer:			Town
Lease Rate:			Market
DEMOCRABILIOS	2 MILES	E MILEC	10 MU FC

DEMOGRAPHICS	3 MILES	5 MILES	10 MILES
Total Households	23,676	72,752	171,779
Total Population	58,482	188,949	450,979
Average HH Income	\$135,076	\$114,662	\$131,554







249 HARTFORD TURNPIKE

SHREWSBURY, MA

FOR LEASE OR BUILD TO SUIT | 5.7 ACRE IOS SITE

STEPHEN FLYNN 781.917.7026

sflynn@stubblebinecompany.com

MATTY DROUILLARD

425.691.7881

matty@stubblebinecompany.com

617.592.3388

james@stubblebinecompany.com

DAVID STUBBLEBINE

617.592.3391

david@stubblebinecompany.com

We obtained the information above from sources we believe to be reliable. However, we have not verified its accuracy and make no guarantee, warranty or representation about it. It is submitted subject to the possibility of errors, omissions, change of price, rental or other conditions, prior sale, lease or financing, or withdrawal without notice. We include projections, opinions, assumptions or estimates for example only, and they may not represent current or future performance of the property. You and your tax and legal advisors should conduct your own investigation of the property and transaction.



CORFAC INTERNATIONAL