

FOR LEASE | 52,700 SF FLEX/INDUSTRIAL BUILDING

MICAH STUBBLEBINE JAMES STUBBLEBINE DAVID STUBBLEBINE CHLOE STUBBLEBINE 857.362.0104 857.362.0102 857.362.0101 781.879.2543

micah@stubblebinecompany.com james@stubblebinecompany.com david@stubblebinecompany.com chloe@stubblebinecompany.com





PROPERTY SPECIFICATIONS


Building Size:	52,700 SF	
Building Footprint:	± 37,000 SF	
Mezzanine (50% office, 50% unfinished):	± 15,000 SF	
Lot Size:	± 6.5 Acres	
Loading	Five (5) Docks w/Levelers	
Loading:	One (1) Grade- Level Door	
Clear Height:	11'	
Power:	1200 amps	
HVAC:	100%	
Parking:	± 95 Spaces	
Zoning:	(BH) Business Highway	
Location:	Directly off Route 28 with over 25,000 vehicles per day	
R.E. Taxes::	\$62,339 (FY 2024)	
Lease Rate:	Market	

DEMOGRAPHICS	3 MILES	5 MILES	10 MILES
Total Households	34,947	67,794	186,862
Total Population	98,892	184,547	494,015
Average HH Income	\$78,320	\$86,014	\$101,411



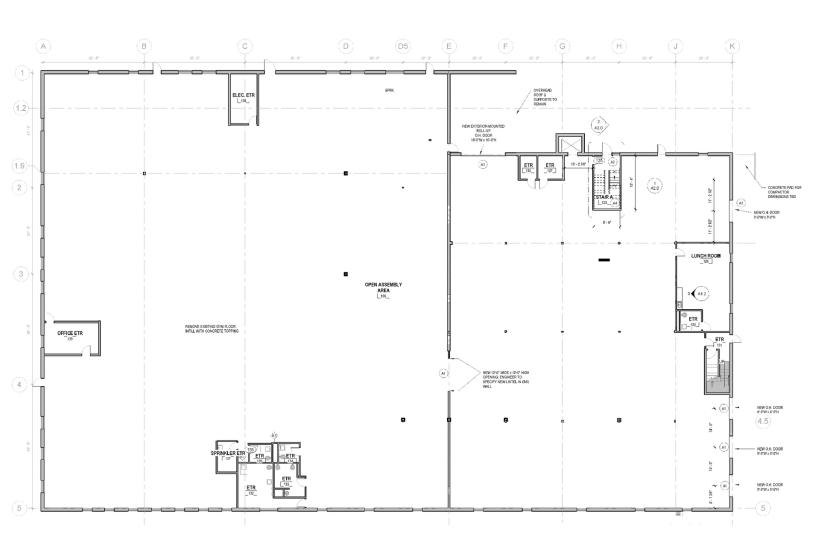






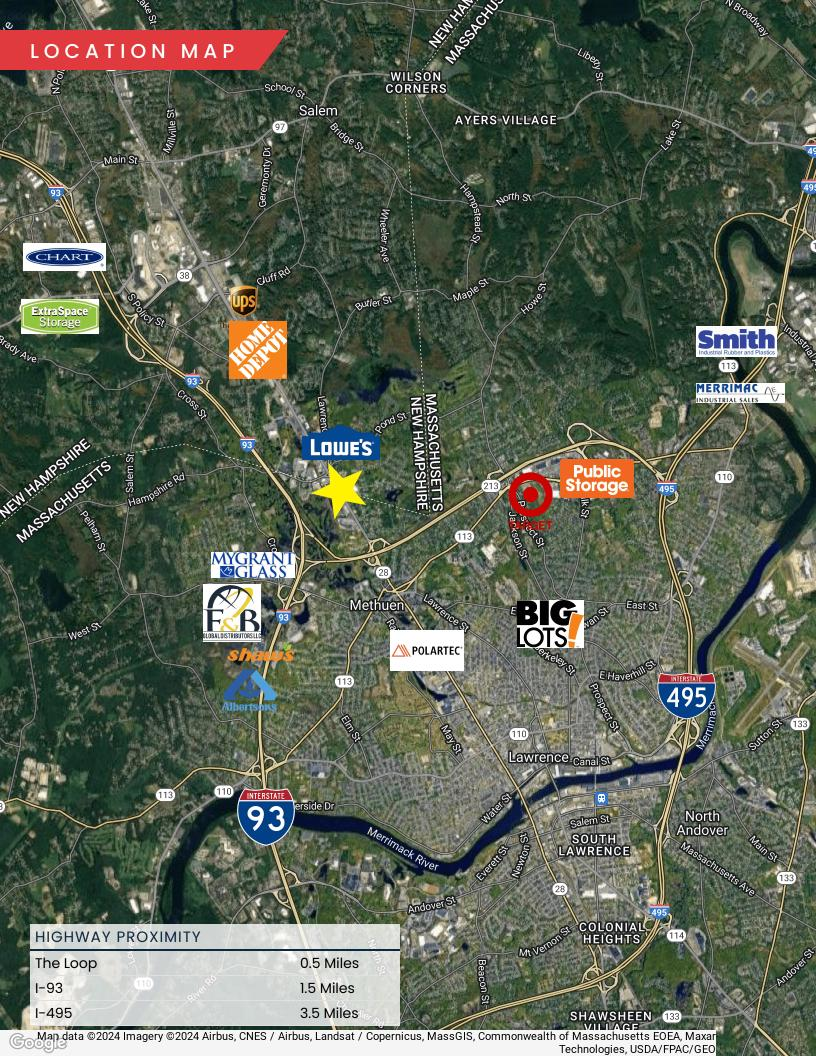


Footprint: 37,000 SF



Mezzanine: 15,000 SF





476 BROADWAY

METHUEN, MA

FOR LEASE | 52,700 SF FLEX/INDUSTRIAL BUILDING

MICAH STUBBLEBINE 857.362.0104

micah@stubblebinecompany.com

JAMES STUBBLEBINE

857.362.0102

james@stubblebinecompany.com

DAVID STUBBLEBINE 857.362.0101

david@stubblebinecompany.com

CHLOE STUBBLEBINE

781.879.2543

chloe@stubblebinecompany.com

We obtained the information above from sources we believe to be reliable. However, we have not verified its accuracy and make no guarantee, warranty or representation about it. It is submitted subject to the possibility of errors, omissions, change of price, rental or other conditions, prior sale, lease or financing, or withdrawal without notice. We include projections, opinions, assumptions or estimates for example only, and they may not represent current or future performance of the property. You and your tax and legal advisors should conduct your own investigation of the property and transaction.



CORFAC INTERNATIONAL